

Specification		LP-2060-MF		
Printer	Printing Technology	Electrophotographic Technology (LED exposure/single component type dry development/OPC drum)		
	Print Resolution	600 dpi 9.0 A1 (841 × 594 mm)-size prints per minute		
	Continuous Print Speed			
	Print Supply Method	Roll Paper × 4		
	Paper Types	Plain, Tracing (75 gsm), Film (121.5 gsm)		
	Paper Size	ARCH E (48 \times 36"), ARCH D (36 \times 24"), ARCH C (24 \times 18"), ARCH B (18 \times 12"), ARCH A (12 \times 9"),		
		$ANSI\; E\; (44\times34"),\; ANSI\; D\; (34\times22"),\; ANSI\; C\; (22\times17"),\; ANSI\; B\; (17\times11"),\; ANSI\; A\; (11\times8.5"),\; 30\times42",\; 15\times21",\; 15\times21",\; 15\times21",\; 17\times11",\; 17\times11",\;$		
		$MAP~B1~(1000\times700~mm),~MAP~B2~(700\times500~mm),~DIN~B1~(1000\times707~mm),~DIN~B2~(707\times500~mm),~DIN~B3~(500\times353~mm),~DIN~B2~(700\times700~mm),~DIN~B3~(700\times700~mm),~DIN~B$		
		A0 (1189 × 841 mm), A1 (841 × 594 mm), A2 (594 × 420 mm), A3 (420 × 297 mm)		
	Print Length *1	15 m (49')		
	Guaranteed Print Area	Full area excluding 5 mm (0.2") top, bottom, left, and right margins		
	Supported Data Formats	HP-GL, HP-GL/2, HP RTL, TIFF, CALS		
	Interface	Ethernet 10BASE-T/100Base-TX/1000Base-T		
	Network Protocol	TCP/IP (IPv4/IPv6), LPD, RAW, FTP		
	Logical Port	20 ports		
Scanner	Scan Resolution	600 dpi		
	Scan Width	Maximum 914 mm (36")		
	Scan Length *2	Maximum 15 m (49')		
	Scan Speed *3	Black & White/Color: Maximum 240 mm (9.4") per second		
	Supported Data Formats	Black & White: PDF, TIFF		
		Color: PDF, TIFF, JPEG		
	Interface	Ethernet 10BASE-T/100Base-TX/1000Base-T		
Others	Memory	2 GB		
	HDD	500 GB		
	Web Function	Available		
	Dimensions *4	1200 x 640 x 1192 mm (47" x 25" x 47")		
	Weight *5	250 kg (551 lb.) or less		
	Power	230 VAC, 50/60 Hz, 9 A		
	Power Consumption	1950 W or less		
	Warm-Up Time	180 seconds or less		

[&]quot;1 Print length depends on types of media or operating environment. "2 Maximum scanning length may be limited by paper size, resolution or data format. "3 Scanning speed varies by resolution.

OKI

1800 800 140	0800 654 669		
WWW.OKI.COM.AU	WWW.OKI.CO.NZ		
Macquarie Park NSW 2113	Melbourne VIC 3004		Auckland 0632
67 Epping Road	1 Queens Road	East Brisbane QLD 4169	Rosedale
Level 1	Suite 826, Level 8	42 Manilla St	8 Antares Place
Sydney	Melbourne	Brisbane	Auckland







^{*4} Stacker, tray and paper outlet guide are excluded. *5 Toner and paper are excluded.



Operation

Compact design for superior ease of use

Reduced downtime in case of print quality trouble

The photoconductor drum, which is the part mainly involved in case of print defects, is a cartridge that can be replaced by the user.



Compact printer fully operable from the front

The printer is compact even with 4 paper rolls installed inside. All printer operations, such as paper roll and toner replacement or panel operations, are performed from the front.



Large and clear color touch panel

Messages are displayed on a color touch panel of 8.5 inches. Relaxing colors as well easy-to-use and well-though-out button layout have been employed to increase efficiency of operations such as copy settings and scanning. The display offers also an enhanced visibility of troubleshooting instruction messages for better ease of use.



USB interface

A USB port is provided at the back of the printer to allow users to export scanned data directly to a USB drive.

Print

Printing solutions matching your application and speed requirements

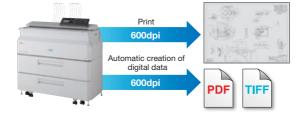
High printing speed of 9 A1-size pages per minute

The printer helps you in increasing your productivity by achieving high printing speed of 9 pages per minutes in A1 format (landscape) and 10 D-size prints per minute.

Increased productivity through multitasking

The printer offers multitasking capabilities that make it possible to use the copy or scan function while printing. Users can now start their next task without having to wait for the job being processed to finish.

Automatic creation of high-resolution digital data of the printed drawings



Can be used together with a page printer

Files, such as PDF, TIFF and HP-GL, can be printed on a Teriostar printer and an OKI page printer with TerioStation2 software.

Utilization example

Direct printing of multiple files of different print sizes



Supports print length of up to 15 m

Copy

A large choice of easy-to-use digital copy function

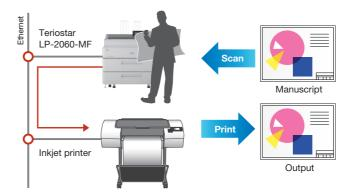
High quality digital copy

The printer features a mode that automatically scans the background density of the original document. In this mode, the printer detects precisely the background density of the original document and selects the optimal copy density, thus eliminating the adjust the density manually*1.

need for the user to repeat the scan process to

Color copy function

The data of the scanned images can be directly printed on color printers connected to the network*2. This function is very useful to easily create a wide-format color copy system.



Main copy functions

▶ Up to 999 copies ▶ Horizontal and vertical custom scaling

.....

- ► Erase frame ► Fixed scaling ► White on black reverse
- ▶ Blank space ▶ Wide zoom: 25 to 400, increment of 0.1
- ▶ Partial copy ▶ Sort: up to 99 original documents
- ► Mirror reverse



High speed color scanning of up to 240 mm/sec

A color scanner is equipped as standard

The printer is equipped with a color scanner that achieves a high speed of up to 240 mm/sec to help you increase both quality and productivity of your copying and scanning tasks. The scanner can handle original documents of up to 914 mm in width and 15 m in length.

Scan data saving methods matching your application

Data is directly saved to shared folders on the network. No utility software or server is required.

Scan data is stored in the HDD equipped as standard in the printer. Data can then be acquired from the printer, using a Web browser or using a dedicated application.

- Data acquisition using a Web browser
- Data acquisition using the dedicated application TerioStation 2
- Data acquisition using the submission function of the printer



A wide range of security functions to protect customer information

Print box function

Drawing data is spooled temporarily and can be printed in batch or canceled from the printer operation panel.

*2 Contact your sales representative for more information on printers that can be connected



The TerioStation 2 integrated software application is supplied as standard to provide an optimal input and output tool to make the most of Teriostar functions.

View function

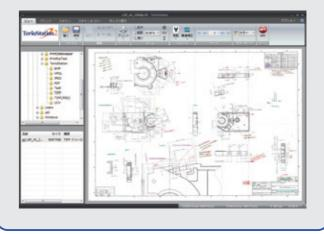
HP-GL, TIFF, PDF, JPEG, BMP and PNG files are displayed very quickly. This function also makes it possible to separate or join TIFF and PDF files, and to change the format of displayed files.

Scan function

The LP-2060-MF model can be used as a scanner on the network using the scan driver.

Print function

HP-GL, TIFF, PDF, JPEG, BMP and PNG can be printed together in batch without having to launch multiple applications to handle each format. The print function also makes it possible to change the print order and supports collate printing.



Various user authentication functions

The printer supports user authentication using PIN codes or user names and passwords, or using smart cards. Operation rights regarding printing, copying and scanning can be configured for each

.....

Data encryption and deletion

Output data can be encrypted from the Windows driver or the TerioStation 2 application. In addition, a function to delete immediately data stored in the printer HDD is also available to protect customers' confidential information.



*1 The pictures are only for the purpose of explaining the function.